

Crime / Incident Reporting Worksheet

The purpose of this worksheet is to provide the community and our businesses a clear and easy to use template to report crimes and incidents.

<u>We need your help to report all crime</u> and ensure the City of Portland has reliable crime statistics to deploy their limited public safety resources. <u>We know and appreciate how frustrating reporting can be</u>, but please don't cheat yourself and your nearby community out of the public safety service you need and deserve by not reporting crime and concerning incidents. The City and Downtown Portland Clean & Safe are less likely to be of help and assistance when we don't know a crime or incident even occurred!

Tips for using this worksheet:

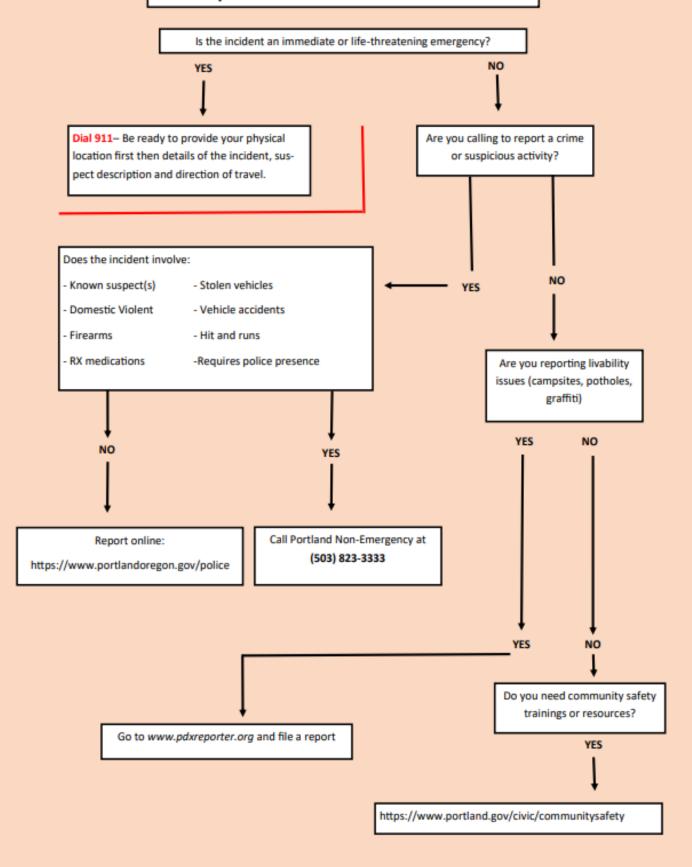
- 1) Remind and encourage your staff and neighbors on why it's vital everyone reports actual crime to the Portland Police Bureau (PPB).
- 2) Most property crimes and suspicious activities can be reported at your convenience and on-line via PPB's on-line reporting link: https://www.portlandoregon.gov/police/cor/
- 3) Crimes involving violence/injury to a person and/or where the victim knows the identity or location of the suspect must be reported to a PPB Officer directly. Call the non-emergency number, <u>503-823-333</u>, to file this type of a report. Ensure you have ample available time as there is often a delay in this service due to current staffing and call load challenges.
- 4) Any evidence should be collected and ready to present to a reporting PPB Officer when you make your report. Video and photographic evidence should be downloaded and ideally available on a separate media form such as a thumb drive or CD.
- 5) Be a SAFE and ACCURATE witness- use the last page to write down key suspect and vehicle descriptions to help police respond. Any incident with the immediate threat to life or property is a 911 call!



Crime / Incident Reporting Form

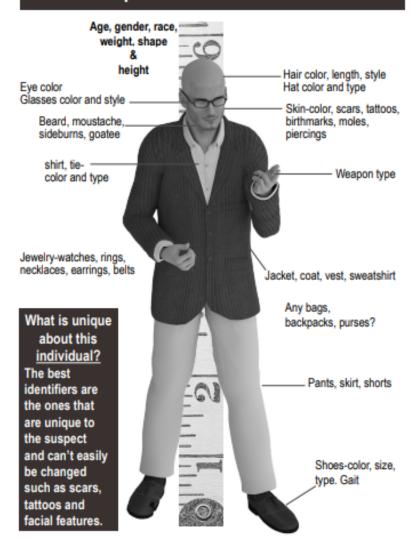
| Business: Text | Date: | | Time: | |
|--|----------------------|---|----------------------------|--|
| Address: | | Type of Incident: | | |
| Reporting Party: | | Phone number: | | |
| Date of Birth: | | Email: | | |
| Estimated value of stolen/damaged property: | | Video surveillance/photos available for police: | | |
| \$ | | ☐ Yes ☐ No | | |
| | | | | |
| Private security report filed: \square Yes \square No \square NA | | Security report number: | | |
| Security Vendor: | | Contact info: | | |
| | | | | |
| | T | | | |
| Subject Information – If known | Date of Birth: | | How identified (PPB, DSN): | |
| Name: | | | | |
| Height/Weight: | Hair/Eyes: | | Clothing Description: | |
| | | | | |
| | | | | |
| | | | | |
| | | | | |
| Basic narrative of incident/crime and a | ny additional inform | ation: | | |
| | | | | |
| | | | | |
| | | | | |
| | | | | |
| | | | | |
| | | | | |
| | | | | |
| Biology Lather the | | | | |
| Pictures / other info: | | | | |
| | | | | |
| | | | | |
| | | | | |

CRIME / LIVABILITY REPORTING FLOW CHART



Quick guide to identifying suspects & vehicles

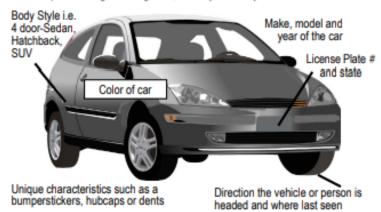
Suspect Identification Chart



| <u>Notes</u> | | |
|--------------|--|--|
| | | |
| | | |
| | | |
| | | |
| | | |
| | | |
| | | |
| | | |
| | | |
| | | |

Vehicle Identification Chart

Is the suspect walking or driving a car, motorcycle or bicycle? Take note of:



Notes

| Notes |
|-------|
| |
| |
| |
| |
| |